



KLAR

STUDIO | WINDOWS + DOORS

CHOOSE DURABILITY WITHOUT COMPROMISING THE LIGHTNESS

The specially designed shape of the profiles, the highest quality galvanised steel, and the 2mm wall of the steel profiles make it possible to produce exceptionally thin door frames without compromising durability, and lasting for decades.



INVITE ART TO YOUR HOUSE

Steel doors are a perfect fit for modern interiors. They also add character to loft-style apartments. Their minimalism will enhance the design of your living room or a study.

steel doors can be a showcase of your office.

BRING LIGHT AND SPACE TO YOUR INTERIORS

You don't want to disturb the space and light of your interiors? Or do you have rooms without windows or an office with limited natural lighting?

Steel doors help retain light in rooms, bring light to dark interiors and keep them light and natural.



IGP-DURA[®]face 581T

Farba proszkowa o jakości fasadowej,
głęboki mat z doskonałą mikrostrukturą

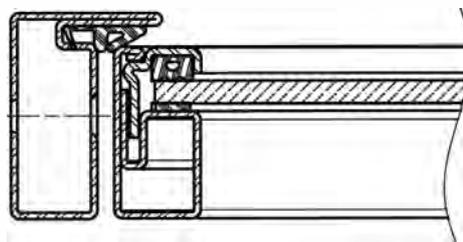


PERFECT MICROSTRUCTURE AND COLOURS FOR YEARS AND YEARS

Steel doors are powder painted, keeping the highest quality. Deeply matte, fine structure paint coat enhances the door appearance. Due to the uniform microstructure that disperses the light, the doors gain a noble appearance. The coat is applied using the powder spraying method, which ensures a durable and hard structure.

SAFETY

The specially designed shape of the profiles ensures a sturdy structure, while the innovative method of glass fixing provides high durability in use.



YOU CAN CHOOSE WHATEVER YOU WANT

A lever-handle in the loft-style or traditional? Or maybe a steel pull handle? Transparent tempered glass or matte laminated glass?

Black, deep matte that subtly enhances the style, or pearly red? 900 mm or 800mm wide door, or maybe a customised solution? Fully glazed door, a door with a bottom panel, 4 or 8 panels inside? Safe bottom panel. Choose a solution that meets your needs and taste.

STANDARD DOORS



steel door
SteelA-W4



steel door
SteelA-W4P



steel door
SteelA-W6P



steel door
SteelA-W8

INDIVIDUAL SOLUTION



Proposal: SteelA-W1 steel door with a loft-style lever-handle and sample fixed light



Proposal: SteelA-2xW4 steel door with a pull-handle and sample fixed light

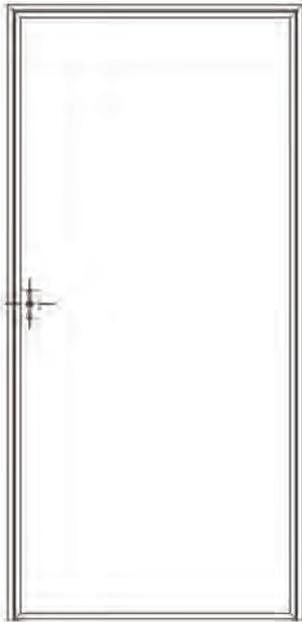


Proposal: SteelA-2xW8 steel door with a loft-style lever-handle and sample fixed light


CONFIGURATIONS

All configurations of doors, panels and scaffoldings presented in the catalog are available in the following variants of mullions. SteelA-W1 - version without bars. SteelA-W4 - mullions dividing the panes into 4 different parts, SteelA-W4P - mullions dividing the window into 4 parts plus the bottom panel. SteelA-W6P - mullions dividing the glass into 6 parts plus the bottom panel. SteelA-W8 - mullions dividing the window panes into the 8 parts.

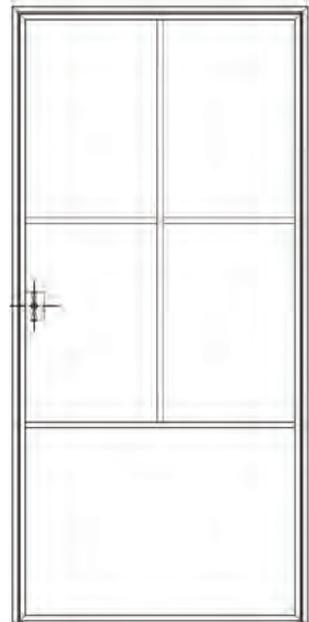
See below for variants of mullions, we will also make custom divisions.



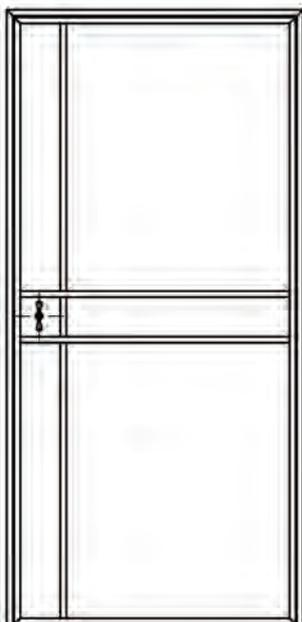
SteelA-W1




SteelA-W4




SteelA-W4P



SteelA-W5P




SteelA-W6P



SteelA-W8


KINDS OF GLASS



VSG (transparent) float glass



VSG (matte) frosted glass



SGG MASTER-CARRE glass



wired glass

TYPE OF LEVER-HANDLE



Lever-handle + lock insert



Lever-handle



Loft-style lever-handle



Pull-handle 20



Pull-handle 25




Pull-handle 30



Pull-handle 50

COMPLETED PROJECTS


To meet expectations of our Customers, we propose a wide assortment of products and we guaranteed the best technological solutions.











CONTACT

KLAR STUDIO | WINDOWS & DOORS

email: info@klarstudio.com

phone: 203 908 5833

241 Westport Ave. Norwalk, CT 06851

www.klarstudio.com

